#### **A**stute

# **PORTFOLIO MANAGERS' VIEWS**



8 August 2022

## **MALAYSIA & REGIONAL**

#### THE WEEK IN REVIEW (1-5 AUG 2022) & OUR MANAGERS' VIEWS

**1. Semiconductors**: The US extended the ban of American chip-making equipment to China to cover equipment that can make anything more advanced than 14 nm. Previously, the ban applied to chips more advanced than 10 nm. Raising the restriction level to 14 nm would cover a broader range of semiconductor equipment. We do not have exposure to China semiconductor manufacturers and Malaysia funds remain underweight in this sector.

**2. Oil & Gas**: OPEC+ guided that they will add another 100,000 barrels per day of oil in September. Given that the average global oil supply is 80mil barrels per day, the additional output is insignificant. We reiterate our view that tightness in the oil market remains, despite the recent fall in oil prices.

**3. Plantation**: Between the first to the fifteen of August 2022, Indonesia's palm oil export tax will be US\$33/ton, from US\$288 previously. This is intended to quickly raise the palm oil export volume in order to resolve its current excess stock issue. Although this is negative for palm oil prices in the short term, we view this positively. The sooner that Indonesia depletes its excess stock, the sooner the supply tightness condition returns, which is positive for palm oil prices in the longer term. We remain positive on and are invested in this sector.

# MALAYSIA & REGIONAL (cont'd)

**4. Banks**: Bank Negara Malaysia announced the country's Banking Statistics for June 2022. The sector's loans grew strongly at 5.6% YoY growth whereas gross impaired loan ratio (GILR) remained elevated at 1.65%. Nonetheless, we believe that banks have created sufficient provision to cushion for it. Moreover, higher loan growth coupled with rate hike cycle will drive banks' earnings higher. Thus, we favour banks with good asset quality, able to benefit better from the rising overnight policy rates and have high dividend pay-out.

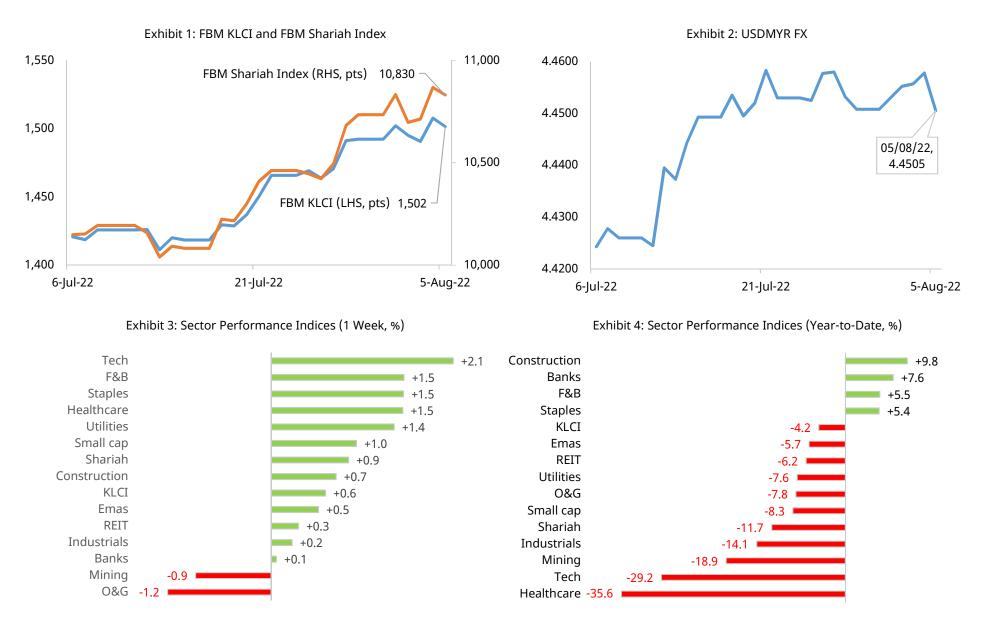
**5. Politics**: The Registrar of Societies (ROS) allow UMNO to postpone its party polls to not later than six months after the 15th General Election. This creates opportunity for general election to happen earlier. Based on Merdeka Center's findings, the earliest window that general election may be held fall between November and December 2022.

**6.** Foreign Fund Flows: Last week, foreign investors were net buyers with a total net inflow of RM388mil, but locals (institutions and retail) were net sellers. On a sectoral basis, the industrial products and services, energy and plantation had the highest net foreign outflows and financial services, consumer products and services whereas healthcare saw the highest net foreign inflows. It appears foreigners are posturing to an economic slowdown. Our local and regional portfolios are also invested in stocks and sectors that are more resilient during moderation in economic growth.

# MALAYSIA & REGIONAL (cont'd)

**7. Valuation**: Although the local market rallied recently, valuations are still remain relatively cheap. Based on KLCI level of 1,501.55 as at 5 August 2022 and using consensus market EPS integer of 104.1 for 2022, the market is trading at a 2022 price-earnings ratio ("PER") of 14.4x. This is –1.0 standard deviation below its 5 years average of 16.1x. The market price-to-book ratio ("PBR") of 1.47x (below its 5-year average of 1.55x) and DY of 4.6% (above its 5-year average of 3.6%) are also supportive. Finally, Malaysia is trading at a 15% premium against the Asia ex-Japan PER, at the low end of its 5-year average of zero to 40% premium (excluding the pandemic period in 2020 & 2021).

#### MALAYSIA



#### MALAYSIA

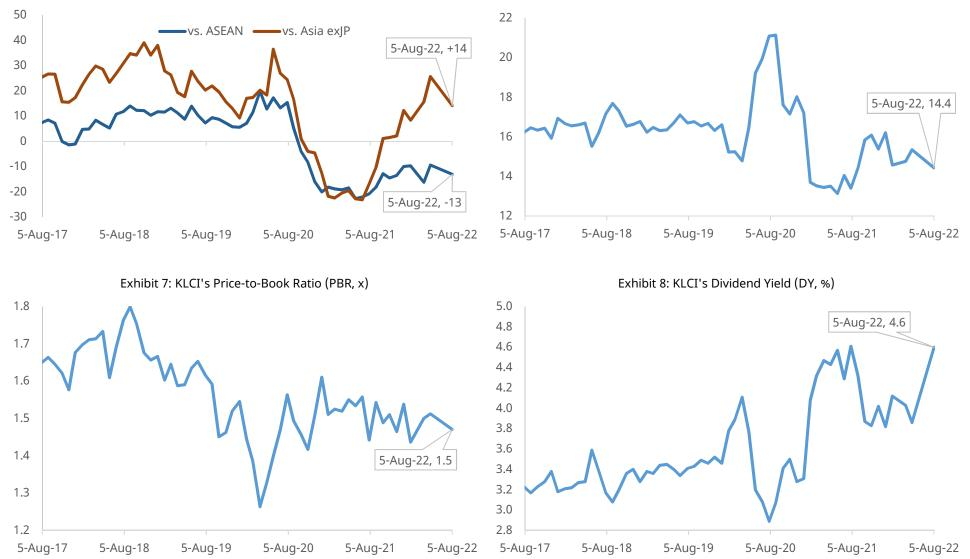


Exhibit 5: Malaysia's Premium/Discount (%) to Asia ex-Japan based on Current PER (%

Exhibit 6: KLCI's 2022 Price-Earnings Ratio (PER, x)

Strictly for the use of Astute Fund Management Berhad's Clients, Consultants and Distributors only

### **REGIONAL**

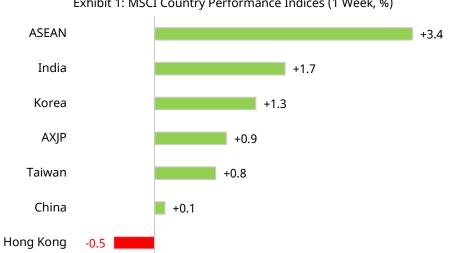
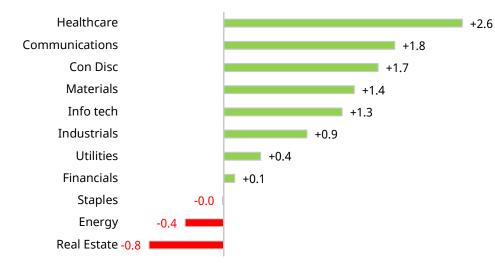


Exhibit 1: MSCI Country Performance Indices (1 Week, %)

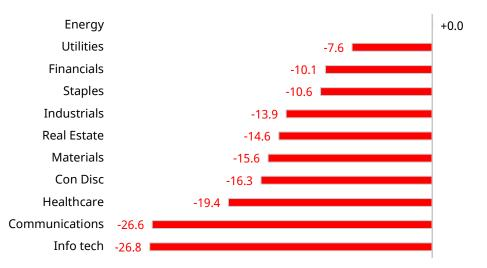
Exhibit 3: MSCI Sector Performance Indices (1 Week, %)





#### Exhibit 2: MSCI Country Performance Indices (Year-to-Date, %)

Exhibit 4: MSCI Sector Performance Indices (Year-to-Date, %)



## REGIONAL

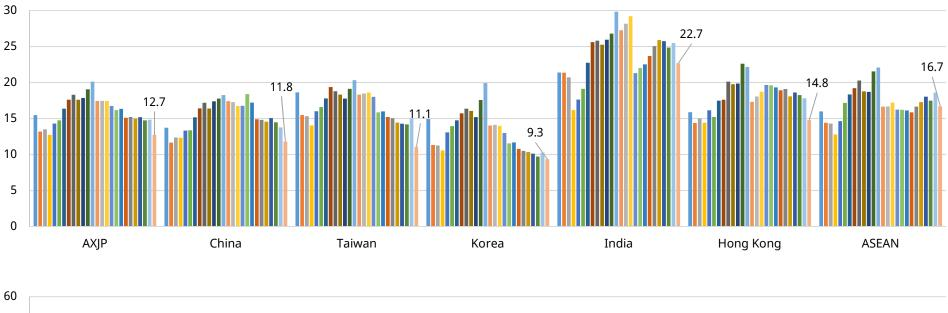
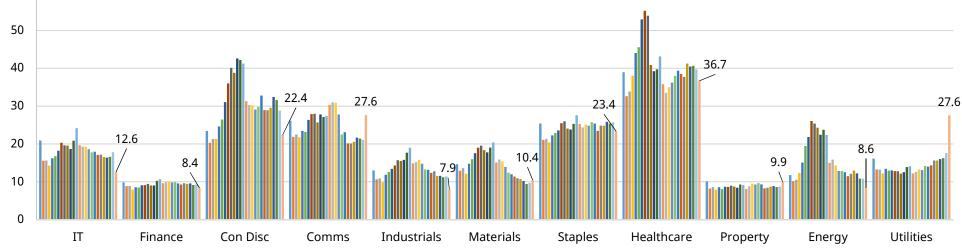


Exhibit 5: Year 2022 Price-Earnings Ratio (Dec 2019-Current)

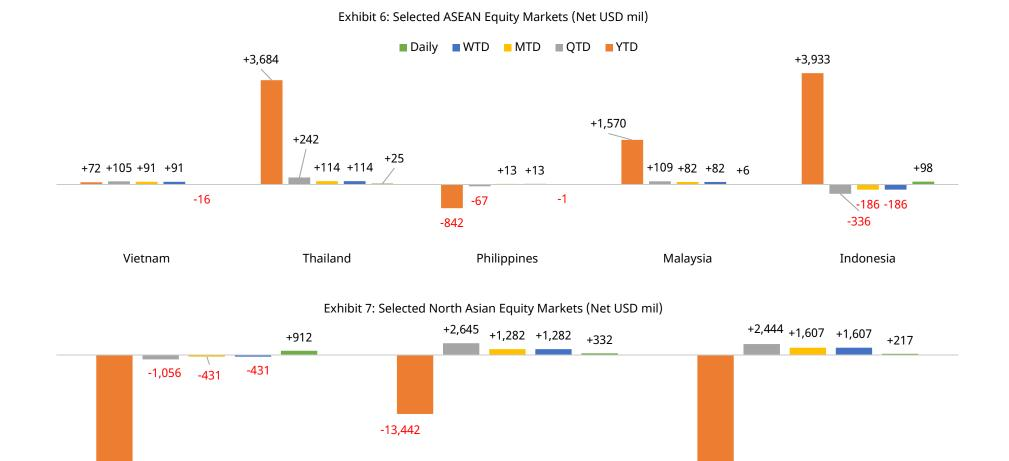


Strictly for the use of Astute Fund Management Berhad's Clients, Consultants and Distributors only

# **FOREIGN NET FLOWS**

-35,126

Taiwan



S Korea

■ MTD ■ QTD ■ YTD

-26,113

India

Daily

WTD

#### DISCLAIMER

This document is prepared for general circulation and for information purposes only and under no circumstances should it be considered or intended as an offer to sell or a solicitation of an offer to buy the securities referred to herein. Investors should note that values of such securities, if any, may fluctuate and that each security's price or value may rise or fall. Opinions or recommendations contained herein are in form of technical ratings and fundamental ratings. Fundamental ratings include various financial data from the income statement, balance sheet, and cash flow statement items such as sales, profit, all important ratios, cash flows, working capital, cash conversion cycle and etc. over the past guarters and years. Technical ratings may differ from fundamental ratings as technical valuations apply different methodologies and are purely based on price and volume-related information extracted from the relevant jurisdiction's stock exchange in the equity analysis. Accordingly, investors' returns may be less than the original sum invested. Past performance is not indicative of future performance. This document is not intended to provide personal investment advice and does not take into account the specific investment objectives, the financial situation and the particular needs of persons who may receive or read this document. Investors should therefore seek financial, legal and other advice regarding the appropriateness of investing in any securities or the investment strategies discussed or recommended in this document. The information contained herein has been obtained from sources believed to be reliable but such sources have not been independently verified by Astute Fund Management Berhad ("AFMB") (formerly known as Apex Investment Services Berhad) and consequently no representation is made as to the accuracy or completeness of this document by AFMB and it should not be relied upon as such. Accordingly, AFMB and its officers, directors, associates, connected parties and/or employees (collectively, "Representatives") shall not be liable for any direct, indirect or consequential losses or damages that may arise from the use or reliance of this document. Any information, opinions or recommendations contained herein are subject to change at any time, without prior notice. This document may contain forward-looking statements which are often but not always identified by the use of words such as " anticipate", "believe", "estimate", intend", "plan", " expect", "forecast", "predict" and "project" and statements that an event or result "may", "will", "can", "should", "could " or "might" occur or be achieved and other similar expressions. Such forward-looking statements are based on assumptions made and information currently available to us and are subject to certain risks and uncertainties that could cause the actual results to differ materially from those expressed in any forward-looking statements. Readers are cautioned not to place undue relevance on these forward looking statements. AFMB expressly disclaims any obligation to update or revise any such forward-looking statements to reflect new information, events or circumstances after the date of this publication or to reflect the occurrence of unanticipated events. AFMB and its officers, directors and employees, including persons involved in the preparation or issuance of this document, may, to the extent permitted by law, from time to time participate or invest in financing transactions with the issuer(s) of the securities mentioned in this document, perform services for or solicit business from such issuers, and/or have a position or holding, or other material interest or effect transactions, in such securities or options thereon, or other investments related thereto. In addition, it may make markets in the securities mentioned in the material presented in this document. One or more directors, officers and/or employees of AFMB may be a director of the issuers of the securities mentioned in this document to the extent permitted by law. This document is prepared for the use of AFMB clients, consultants or Representatives and may not be reproduced, altered in any way, transmitted to, copied or distributed to any other party in whole or in part in any form or manner without the prior express written consent of AFMB. AFMB and its Representatives accepts no liability whatsoever for the actions of third parties in this respect. This document is not directed to or intended for distribution to or use by any person or entity who is a citizen or resident of or located in any locality, state, country or other jurisdiction where such distribution, publication, availability or use would be contrary to law or regulation. This document is for distribution only under such circumstances as may be permitted by applicable law. The securities described herein may not be eligible for sale in all jurisdictions or to certain categories of investors. Without prejudice to the foregoing, the reader is to note that additional disclaimers, warnings or gualifications may apply based on geographical location of the person or entity receiving this document.

This document has not been reviewed by the Securities Commission Malaysia ("SC"), Federation of Investment Managers Malaysia ("FIMM") and Employees Provident Fund ("EPF"). The SC, FIMM and EPF are not liable for this document and are not in any way associated with this document. The SC, FIMM and EPF are not responsible for the contents herein and do not make any representation on the accuracy or completeness of this document, either in whole or in part.

Data, charts and news sources are derived from Bloomberg. Portfolio Managers' Views are from Astute Fund Management Berhad.